

Ethnomedicinal plants of the Loita Maasai of Kenya

Jedidah Nankaya¹ · James Nampushi¹ · Shani Petenya¹ · Henrik Balslev²

Received: 23 July 2018 / Accepted: 7 January 2019 © Springer Nature B.V. 2019

Abstract

Traditional medicinal plants play a central role in primary health care in most African communities, including that of the Maasai. Unfortunately, the local Maasai knowledge is under enormous pressure from introduction of agriculture, population growth, and climate change—all of which affect availability and regeneration of natural resources and ecosystem services which are accompanied by erosion of traditional knowledge. Loss of medicinal plants and the knowledge related to them would have devastating effects on the Maasai community. Therefore, it is important to document the plants and the traditional knowledge related to their use, and conservation and management. We interviewed 31 informants who were especially knowledgeable about medicinal plants. Based on these interviews, we document 62 plant species that the Loita Maasai use as medicine, and we describe the parts of the plant that are used, the methods of preparation, and how they are used. We rank them according to their importance to the people and discuss the management practices developed for these resources, and we evaluate the conservation status.

Keywords Conservation · Local knowledge · Management · Primary health care

1 Introduction

Medicinal plants are important to human health and survival. Globally, there are about 391,000 described plant species, of which over 31,000 (8%) have a documented use and almost 18,000 (5%) have medicinal use (Kew.org 2016). Approximately three billion

> Jedidah Nankaya nankaya@mmarau.ac.ke

James Nampushi simiren@mmarau.ac.ke

Shani Petenya shani@mmarau.ac.ke

Published online: 14 January 2019

Bioscience, Ecoinformatics and Biodiversity, Aarhus University, Build. 1540, Ny Munkegade 116, 8000 Aarhus C, Denmark



School of Tourism and Natural Resources Management, Maasai Mara University, P. O. Box 861-20500, Narok, Kenya

people in the developing world depend on medicinal plants for health and spiritual purposes (Kala 2000), and four out of five Africans use traditional medicinal plants for their primary healthcare needs (World Health Organization 2010). The very common use of medicinal plants in developing countries is related to the fact that they are efficient in treatments of many diseases, they are easily available compared to conventional medicine, and they are strongly associated with traditional beliefs (Nault and Gagnon 1993; Kisangau et al. 2007). In Kenya, over 70% of the rural population use medicinal plants to fight illnesses (Odera 1997).

The Maasai are traditionally nomadic pastoralists who occupy the southern part of Kenya. They depend on livestock production and cattle are their main source of wealth (Muchiru et al. 2009). Traditional medicinal plant knowledge is deeply rooted in the Maasai culture, and medicinal plants constitute an ecosystem service that is important for the Maasai's close relationship with nature and dependence on the surrounding environment for survival (Kiringe 2006; Bussmann et al. 2006). The use of traditional medicinal plants is best illustrated by their occasional forest retreats at Orpul, (a men's camp) to reenergize, refresh, and to boost their immune system. During the retreat, which can last up to a month, cows and goats are slaughtered and medicinal plants collected for soup preparation (Burford et al. 2001). The soup is prepared by boiling the plants together with meat for good health. In addition, the Maasai use plants in ceremonies such as traditional blessings, rites of passage, and circumcision. It is through experience and observation that the Maasai have developed an intrinsic understanding of local plant species that supports the community's holistic system for health care, with all its physical, psychological, spiritual, and social dimensions (Burford et al. 2001). The Maasai use medicinal plants to treat both human and animal diseases (Ole-Miaron 2003), and one medicinal plant species can be used to treat more than one disorder. The most commonly used parts of the plants are the roots, bark, and leaves (Kokwaro 2009). The method of preparation also depends on which parts are used, as well as the health condition being treated. Traditional practices ensure that the Maasai heritage is constantly preserved and respected. Maasai knowledge transmission takes place orally between generations and along gender lines. Girls acquire new knowledge from their mothers and grandmothers mostly during household activities while boys learn from their fathers and grandfathers as they look after livestock in the fields (Maundu et al. 2001).

Unfortunately, the local Maasai knowledge is under enormous pressure from a variety of practices and trends that are destructive to traditional knowledge, such as introduction of agriculture, modernization, population growth, and climate change (Kiringe 2006). All of these affect availability and regeneration of natural resources and ecosystem services. Another factor that affects this knowledge includes urbanization, which removes people from rural life in close contact with nature, to lives in cities which are more removed from nature (Kiringe 2005). Urbanization affects cultural knowledge as the younger generations move away from rural areas in search of jobs and a different lifestyle (Akerele et al. 1991; Kiringe 2005). Finally, local knowledge is affected by the increasing amount of time spent in school by children acquiring a formal education. The Maasai now increasingly enroll their children in school which means that they have less time with parents compared to the situation in the past (Kiringe 2005). In addition, school teachers often come from outside the Maasai community and local traditions are not high on the teaching agendas. As a result, the transfer of medicinal plants knowledge from parents to children is diminished. In addition, as the elders die, traditional plant wisdom including general ecological knowledge is in danger of being lost if it is not recorded and passed on.



Local knowledge has been used in biodiversity conservation and sustainable management of natural resources and is an irreplaceable resource that should be cultivated (Berkes and Davidson-Hunt 2006). The disappearance of medicinal plant resources and the knowledge related to them would have devastating effects on the Maasai community. People's preferences of use of medicinal plants are influenced by factors such as availability (Lucena et al. 2007, 2012) and efficacy (Khafagi and Dewedar 2000). The ecological apparency hypothesis states that the easiest found plants are the most commonly collected and used by people (Feeny 1976). The "apparent" plants will be better known to people and will have high use values (Phillips and Gentry 1993a, b). Plants with high use values are likely to experience high collection pressure. The few ethnobotanical studies conducted in the Loita area (Maundu et al. 2001; Ongugo et al. 2011) did not distinguish medicinal plants with high use values, and they did not point to local protection mechanisms. Therefore, there is an urgent need to identify and document the most commonly used medicinal plants for sustainable utilization and to facilitate conservation planning (Maroyi 2011). In their conclusion, Maundu et al. (2001) recommended that: (1) conservation measures should be put in place to remove threats to the local flora, (2) systems to monitor the local natural resources should be developed, and (3) traditional institutions should be involved in natural resource management. Two decades later, these recommendations have not been followed up on, not least because the needed basic information has not been available.

In order to come up with sustainable natural resource conservation measures, it is important to understand the management strategies of the local communities who are the custodians of these resources. Studies to investigate the local management strategies to protect medicinal plants have not been carried out in Loita.

Therefore, our research was designed to add new knowledge on commonly used traditional medicinal plants, their uses, and the local conservation strategies developed to protect them. Apart from providing new knowledge, such information can serve to develop sound and adaptive management programs for prioritized medicinal plant species that ensure both human and ecosystem health. In this context, the specific objectives of our study were to; (1) identify and document the medicinal plants most commonly used by the Loita Maasai, (2) record the uses of medicinal plants identified, (3) highlight the parts of the plant used, methods of preparation, and their application, and (4) explore the traditional conservation strategies that protect medicinal plants in the study area.

2 Methods

2.1 Study site and population

The study site was the Loita area that borders the Nkurumani-Magadi escarpment to the east, Tanzania to the south, and the Maasai Mara National Game Reserve in Kenya to the west (Fig. 1). The Loita area has savanna lowlands, evergreen bushland, and upland dry forest. Its annual rainfall ranges from 600 to 1270 mm, with the wettest season in April and May and the driest season in September and October. The temperatures varies from 20 to 30 °C in the rangelands and 17–20 °C in the forest, although temperatures in the forest sometimes go as low as 10 °C in mid-June to July (Saitabau 2011).

The most important forest in the Loita area is *Naimina Enkiyio* which covers 330 km² at 1700–1900 m above sea level and is the main water catchment area for the community. The forest is the only remaining closed canopy, truly natural forest in Kenya



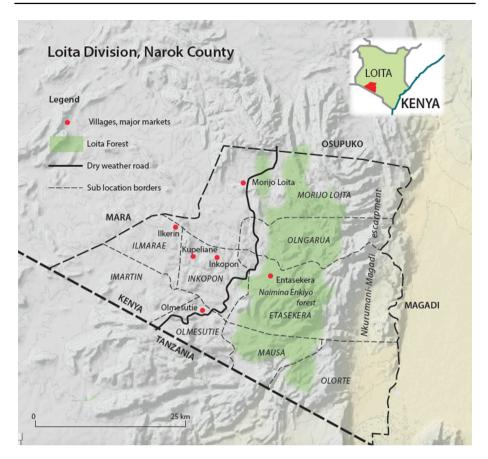


Fig. 1 Map of Loita area where we studied the use of medicinal plants among the Loita Maasai

(Ongugo et al. 2011). *Naimina Enkiyio* (meaning "forest of the lost child") is owned and managed by the Loita Maasai, and it is an important source of medicinal plants, firewood, and edible fruits. The forest has a cultural significance to the community, and it is where various traditional ceremonies are performed. Loita is home to a population of estimated 24,000 people, with an average population density of 10 people/km², most of whom live on the open western edge of the *Naimina Enkiyio* forest (Maundu et al. 2001). The surrounding vegetation includes six vegetation types: grassland, wooded grassland, thickets, montane, sub-montane, and bushland. The area has few social facilities such as churches, modern health clinics, and primary and secondary schools.

We conducted our fieldwork in three villages: Ilkerin, Inkopon, and Entasekera (Fig. 1). Ecosystem services provided by the forest are shared by all community members who, in turn, are responsible for using the natural resources sustainably. The *Council of Elders*, which is appointed by the local community, is tasked with managing and making decisions about the use of the natural resources in the area. As a result of their geographical isolation, Maasai of Loita have less interaction with other tribes, and this has helped conserve their traditions more than most other Maasai groups have (Maundu et al. 2001).



2.2 Permits

The investigation was approved by the Institutional Review Board (IRB), Number IRB2013-149, issued for Clemson University, where this study was carried out as a M.Sc. thesis project. Additionally, informed oral consent was obtained before each interview. Ethical research procedures involving confidentiality, anonymity, and the rights of withdrawal were followed.

2.3 Fieldwork and interviews

Fieldwork was conducted between the months of June and August 2013. A total of 31 informants (13 women, 18 men) all above 18 years of age were interviewed about medicinal plants in three Loita villages: Ilkerin, Inkopon, and Entasekera (Fig. 1). The precise age of the informants could not be determined because 90% did not know their age. The informants were identified through purposive and snowball sampling, a qualitative technique used to select new informants based on recommendations from the ones already interviewed (Babbie 2010). Purposive sampling was initiated by identifying the Oloiboni, the Maasai leader and medicinal plant expert in the Loita community, and the three villages included in the study. His recommendations included one elder from each village, and using the snowball sampling technique, each individual interviewed was asked to recommend the next informant until no new names were suggested. The interviews were conducted in Maa language, and answers were recorded by the first author who is a native Maa speaker. In addition, the interviews were documented using a recording device for verification of handwritten information. The interviews began with free-listing of known traditional medicinal plants (Quinlan 2005). The informants were given as much time as needed to compile their lists orally. Plant species were recorded in the order they were given. Subsequently, we asked questions in all interviews about: (1) the listed medicinal plant uses, (2) location, (3) perception of availability, and (4) the traditional conservation strategies, if any, put in place by the community members. In November 2018, we revisited the study area to check on the accuracy of some of the original data, particularly concerning the plant parts used and preparation methods.

2.4 Data analysis

Analyses were conducted using the ANTHROPAC 4.983 software, which reads free-list datasets (Borgatti 1996). We determined the number of times each plant was listed (i.e., frequency), the percentage of informants who mentioned each medicinal plant, the ranking of each plant on each free-list, as well as the average rank on all lists together (i.e, the average ranking). The frequency and average rank were used to produce the Smith's salience score, which is used to measure knowledge that is shared by informants (Table 1). To identify the most commonly used traditional medicinal plants, we used both frequency and Smith's salience (Smith 1993). For qualitative data, we used an inductive approach to generate codes (Galman 2007) and themes. This approach was suitable because the process is data driven (Braun and Clarke 2006) and the themes developed are strongly linked to the data themselves (Patton 1999).



able 1 Sixty-two free-listed traditional medicinal plants mentioned by 31 informants (13 women and 18 men) in three Loita Maasai villages (Ikerin, Inkopon, and Smith's S 0.554 0.476 0.408 0.2960.295 0.190 0.396 0.354 0.454 of citations Frequency 24 16 27 25 24 22 21 17 16 Preparation methods Use category P/B, I, P D, M D, R P, D P/B P, I Ω \simeq D, M, E D, M D, M D, M D, M D, M D, E B, BR, F, L, MP, R, S, D, M Ω B, BR, MP, R, S Plant part used B, F, MP, R, S B, MP, R, S B, MP, R, S B, L, MP, S B, MP, R B, F, MP B, L, Used to treat diarrhea, pelvic Jsed for digestion disorders and also used to treat upper Preatment of upset stomach Used for cough, pneumonia expel the placenta and to To treat sexually transmitcommon cold, aiding in ted disease (gonorrhea), clean the placenta after Given to children to treat diarrhea; used for teeth Used during delivery to Cleansing of the uterus, healing after delivery, and intestinal worms respiratory diseases pains and backache Used to treat malaria upset stomach and stomach pains backaches cleaning birth Uses Olng'ong'uenyi Oleparmunyo Maasai name Searsia natalensis (Bernh. ex Olmisigiyioi Olamuriaki Osokonoi Olkirenyi Olkiloriti Orkonyil Oloirien Entasekera) in southern Kenya Soddalia asiatica (L.) Lam.; Carissa spinarum L.; Apoc-Olea europaea L.; Oleaceae Vachellia gerrardii (Benth.) Anacardiaceae (004) (004) Species (herbarium voucher Rhamnus prinoides L'Hér.; C. Krauss) F. A. Barkley; Olinia rochetiana A. Juss.; P. J. H. Hurter; Legumi-J. H. Hurter and Mabb.; 7achellia nilotica (L.) P. Bertol.) Chiov.; Canel-Warburgia salutaris (G. Leguminosae (006) Rhamnaceae (001) number and family) Penaeaceae (009) Rutaceae (002) ynaceae (005) nosae (003) laceae (008)



Table 1 (continued)							
Species (herbarium voucher number and family)	Maasai name	Uses	Plant part used	Preparation methods	Use category	/ Frequency of citations	Smith's S

Species (herbarium voucher number and family)	Maasai name	Uses	Plant part used	Preparation methods Use category Frequency of citations	Use category	Frequency of citations	Smith's S
Combretum molle R.Br. ex G. Don; Combretaceae (010)	Olmaroroi	Used to treat backache and sexually transmitted diseases	B, BR, F, MP	D, М	P, I	14	0.213
Osyris lanceolata Hochst. and Steud.; Santalaceae (011)	Olosesiai	Used to promote good health and boost body ability to fight diseases	B, BR, MP, R, S	D, E	IM	14	0.210
Albizia amara (Roxb.) B. Boivin; Leguminosae (012)	Olperrelengo	Muscle and bodybuilding for the Moran (warriors), indi- gestion, smooth baby skin and softens baby feces	B, BR, F, R, S	Q	D, S	14	0.323
Myrsine africana L.; Primulaceae (013)	Oseketeki	Used for deworming, headache, malaria and stomach problems	F, MP, R	D, E, P/C	P, I, D	14	0.252
Ximenia americana L.; Olacaceae (014)	Olamai	Used for general body strength	B, F, MP, R, S	D, E	IM	13	0.222
(015)	Kilaki Orkerr	Soup—used to boost general health, bodybuilding and increase of blood in the body	BR, F, L, MP, R, S	D, E	IM, BS	12	0.226
Rhammus staddo A. Rich.; Rhamnaceae (016)	Orkokola	Used to treat diarrhea	B, MP, R, S	D, DR, M	Q	12	0.188
Zanthoxylum usambarense (Engl.) Kokwaro; Rutaceae (017)	Oloisuki	Used to treat malaria, backache and joint pains	B, L, MP, R, S	Ω	I, P	11	0.122
Trimeria grandifolia (Hochst.) Warb.; Sali- caceae (018)	Oledat	Used for coughs and backache	B, BR, L, MP, R, S	D, S	P, R	11	0.205
Aloe kedongensis Reynolds; Xanthorrhoeaceae (019)	Osukuroi	Used for malaria, headache and to increase appetite	BR, L, MP, R, S	D, M, E P/C	I, P	11	0.174



Table 1 (continued)							
Species (herbarium voucher number and family)	Maasai name	Uses	Plant part used	Preparation methods Use category Frequency of citations	Use category	Frequency of citations	Smith's S
Phragmanthera usuiensis (Oliv.) M. G. Gilbert; Loranthaceae (020)	Entaretoi	Used to clean umbilical cord BR, L, MP, R, S wound	BR, L, MP, R, S	D, М	S	10	0.100
Turraea abyssinica Hochst.; Meliaceae (021)	Enchani-Nkashe	Used for general body strength	B, BR, R, S	D, M	IM	10	0.153
Vernonia abbotiana O. Hoffm.; Compositae (022)	Ologumati	Used to treat brucellosis and for inflammation of joints	BR, MP, R	D, M, E	BS, IN	10	0.144
Scutia myrtina (Burm.f.) Kurz; Rhamnaceae (023)	Osanankoruri	Used as an immunity booster	F, MP, R, S	D, E	IM	6	0.158
Faurea saligna Harv.; Pro- teaceae (024)	Olng' eriantus	Used to treat stomach prob- lems/upsets/ulcers, urinary tract infections	MP, R	Q	M, D, I	∞	0.105
Pappea capensis Eckl. and Zeyh.; Sapindaceae (025)	Oltimigomi (Enkorrirri)	Only used by warriors to be brave and fierce and as a body/muscle builder. Used with Soup—(very poisonous tree). Used to treat tuberculosis	B, F, MP, R, S	D, M	П	∞	0.167
Vachellia drepanolobium (Harms ex Sjostedt) P. J. H. Hurter; Leguminosae (026)	Oluai	Used to treat tuberculosis	B, F, MP, R	D, E	I	∞	0.133
Acacia sieberiana DC.; Leguminosae (027)	Oltarara	Given to women after delivery to help in healing	B, BR, F, R, S	D	P/B	∞	0.107
Vepris nobilis (Delile) Mziray; Rutaceae (028)	Olgelai	Used as toothbrush and roots are used to treat Brucel- losis	L, MP, R, S	D	I, BS	9	0.078



ategory Frequency Si of citations	
Preparation methods Use ca	
Plant part used	
Uses	
Maasai name	
Species (herbarium voucher number and family)	

Species (herbarium voucher number and family)	Maasai name	Uses	Plant part used	Preparation methods Use category Frequency of citations	Use category	Frequency of citations	Smith's S
Gynnosporia heterophylla (Eckl. and Zeyh.) Loes.; Celastraceae (029)	Olaimurunyai	Used to clean circumcision wounds in both girls and boys	B, BR, MP, R, S	D, M, S	S, IN	9	0.114
Sarcostemma stocksii Hook. f.; Apocynaceae (030)	Oloilei	Used to treat eye infections	R, S	D	I	5	0.094
Erythrina abyssinica DC.; Leguminosae (031)	Oloponi	Infertility and urinary tract infections	B, R, S	D, E, S	I, IN	5	0.071
Rotheca myricoides (Hochst.) Steane and Mabb.; Lamiaceae (032)	Olmakutukut	Used as an antibiotic to treat malaria and venereal disease	ĸ	D	п	4	0.061
Solanum incanum L.; Solanaceae (033)	Entulelei	Used to treat sore throat and mouth wounds	BR, MP, R, S	D, E	R, I	4	0.079
Cordia monoica Roxb.; Boraginaceae (034)	Oseki	Backaches	F, MP, R, S	D, E	Ь	4	0.069
Dovyalis abyssinica (A. Rich.) Warb.; Salicaceae (035)	Emorogi	Used to stop diarrhea	B, BR, F, MP, R	D, E	I, M	4	0.077
Strychnos henningsii Gilg; Loganiaceae (036)	Oltipilikua	Used to treat malaria	B, MP, R	D, M, E	1	4	0.081
Afrocarpus falcatus (Thunb.) Olpiripiri C. N. Page; Podocarpaceae (037)	Olpiripiri	For general improvement of body health and recovery after illness	BR, MP, R, S	D	M	ϵ	0.067
Sansevieria suffruticosa N.E.Br.; Asparagaceae (038)	Oldupai	Used to treat gonorrhea	B, BR, MP, R, S	Q	I	7	0.039
Euclea divinorum Hiern; Ebenaceae (039)	Olkinyei	Used to clean the stomach as a dewormer	B, L, MP, R, S	D, M	D	2	0.022



Table 1 (continued)							
Species (herbarium voucher number and family)	Maasai name	Uses	Plant part used	Preparation methods Use category Frequency of citations	Use category	Frequency of citations	Smith's S
Vachellia seyal (Delile) P. J. H. Hurter; Leguminosae (040)	Olerai	Used to stop diarrhea	B, L, R, S	D, М	D	2	0.039
Senna didymobotrya (Fresen.) H. S. Irwin and Barneby; Leguminosae (041)	Osenetoi	Used to treat malaria	B, L, MP, R, S	D, DR, E	I	2	0.053
(042)	Enchani-Entile	Green leaves crashed and sniffed. Used to cure headaches and colds	BR, L, R, S	D, E	P, R	2	0.039
Ficus cordata Thunb.; Moraceae (043)	Osukunua	Used with soup to boost immunity and improve general health	B, MP, R, S	Q	п	7	0.046
(044)	Oladardar	Used with soup—to cure pneumonia, stomach upsets and malaria	BR, R, S	D, М	I, D, R	2	0.020
Grewia damine Gaertn.; Malvaceae (045)	Ositeti	Chest pains, snake bites and cold	B, BR, F, MP, R, S	D, M	P, PO, R R	_	0.015
Sphaeranthus confertifolius Robyns; Compositae (046)	Oleturot	Used to wash newborn for smooth skin and also used by adults with skin condition	F, L, MP, R, S	D, M, E	S	1	0.002
Cassine aethiopica Thunb.; Celastraceae (047)	Olodong'anayioi	Used to treat pneumonia	B, F, MP, R	D, E	x		0.025
Albizia anthelmintica Brongn.; Leguminosae (048)	Emukutan	Stomach worms	BR, L, MP, R, S	D, M, E	M	3	0.004



Maasai name Uses Plant part used Preparation methods Use category Frequency of circle of circle	
Maasai name	
Species (herbarium voucher number and family)	

Species (herbarium voucher Maasai name number and family)	Maasai name	Uses	Plant part used	Preparation methods Use category Frequency of citations	Use category	Frequency of citations	Smith's S
Asparagus africanus Lam.; Asparagaceae (049)	Empere-E-Papa	Used as an antibacterial to clean circumcision wounds for boys.	L, R	D	S, IN	1	0.002
Cadaba farinosa Forssk.; Capparaceae (050)	Enchani Pus	Used to induce vomiting and reduce anemia in pregnant mothers	F, MP, R, S	D	N, P/B	1	0.008
Ficus sycomorus L.; Moraceae (051)	Orngʻaboli	Cleans uterus after birth and helps in stopping bleeding after birth	BR, F, MP, R, S	D, E	P/B	1	0.010
Prunus africana (Hook.f.) Kalkman; Rosaceae (052)	Orkujuk	Used to wash newborn babies to shed off dead skin, to increase appetite, reduce fever, stomachache and cure malaria	MP, R, S	Q	I, S, P	1	0.025
Pennisetum hohenackeri Hochst. ex Steud.; Poaceae (053)	Olmakutian	Malaria	B, BR, R	D	I	-	0.013
Euphorbia candelabrum Trémaux ex Kotschy; Euphorbiaceae (054)	Olpopongi	Used to treat gonorrhea, flu and joint pains	B, BR, R, S	D	P, I	_	0.030
Allophylus sp.(055)	Enchani-E-Mbae	Used to stop diarrhea	R	D	D	1	0.005
(950)	Enchani-Enkerr	Use to cure gonorrhea	R, S	D	I	1	0.003
Solanecio angulatus (Vahl) C. Jeffrey; Compositae (057)	Olairamirami Pus	Used as mouth wash and tooth cleaning	R, S	DS	D	-	0.011
Turraea mombassana C. DC; Onchani Orok Meliaceae (058)	Onchani Orok	Malaria	F, MP, R, S	D, M, E	I	1	0.006



Species (herbarium voucher Maasai name number and family)	Maasai name	Uses	Plant part used	Preparation methods Use category Frequency Smith's S of citations	Use category	Frequency of citations	Smith's S
Euphorbia uhligiana Pax; Euphorbiaceae (059)	Enkushuri	Used to cure wounds by applying the sap. Treatment of colds.	BR, F, MP, R	D, M, E	S, I	1	0.004
Balanites glabra Mildbr. and Olng'osua Schltr.; Zygophyllaceae (060)	Olng'osua	Pneumonia, aids in vomiting BR, F, MP, R to clean the stomach	BR, F, MP, R	D, DR, E	R, D	1	0.031
(061)	Olemedung'i	Joint pains, keeps body warm	MP, R, S	D	P, C	_	0.014
Acacia robusta Burch.; Leguminosae (062)	Ormumunyi	Facilitates placenta expulsion	MP, R	D, M	P/B	_	0.032

and birth-related conditions; BS blood system disorders; M metabolic system disorders; IN inflammations; N nutritional-related conditions; B circulatory system disorders; P poisoning. Plant parts used; B bark; F fruits; MP multiple parts; BR branches; S stem; L leaves; R roots. Preparation methods: D decoction; DR dried; M maceration; S squeezed; E eaten; and P/C pounded/crushed Use categories follow Cook (1995): I infections; P pain; R respiratory conditions; D digestive problems; S skin conditions; IM immune system disorders; P/B pregnancy



Table 1 (continued)

3 Results

3.1 Commonly used medicinal plants

Our informants mentioned 62 different traditional medicinal plants species in the free-listing (Table 1). The nine most frequently used species (Table 2) were *Rhamnus pri-noides* L'Hér., *Toddalia asiatica* (L.) Lam., *Vachellia nilotica* (L.) P. J. H. Hurter and Mabb., *Carissa spinarum* L, *Acacia gerrardii* Benth., *Searsia natalensis* (Bernh. ex C. Krauss) F. A. Barkley, *Albizia amara* (Roxb.) B. Boivin, *Olea europaea* L., and *Warburgia salutaris* (G. Bertol.) Chiov. Three species that were top ranked on Smiths' S list (*O. europaea W. salutaris*, and *A. amara*) had low frequencies but high ranking, resulting in a high Smith's S score (Smith 1993). Three of the nine commonly known medicinal plants belong to the family Leguminosae, while the six remaining species belong to Rhamnaceae, Rutaceae, Apocynaceae, Anacardiaceae, Oleaceae, and Canellaceae, respectively.

Men listed an average of 16 medicinal plants while women listed an average of 15 medicinal plants. In the list of the most commonly used medicinal plants (Table 2), the frequency of mention was higher for men than women.

Out of the 62 free-listed medicinal plants, four (*Kilaki Orkerr, Enchani-Entile, Oladardar*, and *Olemedung'i*) could not be identified by their scientific names. This list of the Loita Maasai's medicinal plants shows that they still use traditional medicine and the knowledge is broadly represented among community members.

3.2 Parts of the plant used, methods of preparation, and application

The most frequently used plant parts were roots, stem, and bark (Fig. 2). However, the use of multiple parts was also quite common and accounted for 17% of the total uses reported. The roots were the plant part with the highest number of uses reported, meaning that roots are the preferred part of the plant for medication. The leaves and branches had the lowest number of uses reported. Preparations included decoctions, maceration, and eaten raw (Fig. 3). Decoctions were prepared and ingested, while some medicinal plant were applied to the body's affected areas.

3.3 Use categories of medicinal plants

The uses of medicinal plants by the Loita Maasai represented most of the categories listed in the *Economic Botany Data Collection Standard* (Cook 1995). The Loita Maasai often use more than one plant species to treat the same health condition; only 37% of the free-listed plants had a single use, while the remaining 63% had more than one usage. For example, *Toddalia asiatica* (L.) Lam. was only used to treat malaria, whereas *Carissa spinarum* L. was used to treat diarrhea, pelvic pains, and backache. The most common use category of health condition that was treated with medicinal plants was infections, which were treated with 27 different species. These were followed by pain, which was treated with 14 species, respiratory diseases treated with 13 different species and digestive problems treated with 12 species. Less than seven species were used for treating skin diseases, immune system disorders, pregnancy-/



Table 2 List of nine most commonly used medicinal plants by the Loita Maasai in Kenya

Scientific names	Frequency of mention by men	Frequency of mention by Frequency of women by Use category men	Use category	Family
Rhamnus prinoides L'Hér.	18	8	P, I	Rhamnaceae
Toddalia asiatica (L.) Lam.	17	6	I	Rutaceae
Vachellia nilotica (L.) P. J. H. Hurter and Mabb. (L.)	16	5	D, R	Leguminosae
Carissa spinarum L.	17	5	D, R	Apocynaceae
Acacia gerrardii Benth.	17	7	P/B	Leguminosae
Searsia natalensis (Bernh. ex C. Krauss) F. A. Barkley	16	8	D, M	Anacardiaceae
Albizia amara (Roxb.) B. Boivin	12	2	D, S	Leguminosae
Olea europaea L.	10	7	D	Oleaceae
Warburgia salutaris (G. Bertol.) Chiov.	10	9	P/B,	Canellaceae

Infections; P pain; R respiratory conditions; D digestive problems; S skin conditions; P/B pregnancy and birth-related conditions; M metabolic system disorders; and B circulatory system disorders



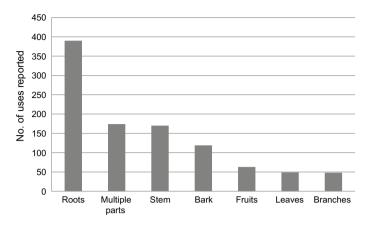


Fig. 2 Parts used of 62 medicinal plant species by the Loita Maasai of Kenya, indicating number of uses reported

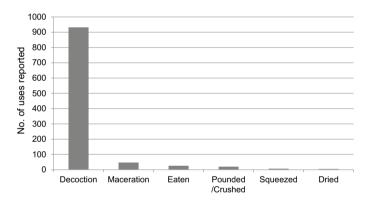


Fig. 3 Number of uses reported for each method of preparation for the 62 plants used as medicine by the Loita Maasai of Kenya

birth-related conditions, blood system disorders, metabolic system disorders, inflammation, nutritional problems, circulatory conditions, and poisoning.

3.4 Perceived availability of medicinal plants

Two-thirds of the informants (68%) believed that there had been a change in the availability of plants compared to the past, while 23% believed that the availability of medicinal plants was the same as in the past. The informants, who said that it was easier to find medicinal plants in the past than now (N=21), believed that the change in availability was due to deforestation, population increase, and drought.



3.5 Local conservation strategies for medicinal plants

The Loita Maasai had their own strategies to protect medicinal plants which included a local harvesting strategy that ensured that plants were not damaged and that the community would be able to harvest from them in the future. For example, participants reported that when collecting roots of trees and shrubs, they cut only a few and main roots should not be cut or dug up. The small roots or offshoots of the main roots are the ones harvested to minimise the effect on tree's growth and future. Also, it was reported that collection of bark and branches from a plant species that showed signs of previous collection from the same individual may have a negative impact on the tree's survival. In that case, a plant should be left to enable its recovery from the effects of the past collection. However, they did not have clear and precise mechanisms for conserving tree species whose leaves and fruits are the main parts used. They believed the leaves and fruits are always available in abundance, and hence, there was no need for conservation measures.

They ensured sustainable use of their shared resources by monitoring the resources regularly, which was a collective conservation strategy, and a responsibility of the community which involved looking out for any possible threats such as overexploitation of medicinal plants in the forest. When overexploitation was noted, they would move the collecting activity to other areas to allow for regrowth of the over-used plant population. The Loita Maasai claimed that they practiced sustainable harvesting without damaging the plants, thus ensuring their future availability. To ensure that the community's natural resources are not depleted, they had a well-established community structure known as the *Council of Elders*, appointed by the community and charged with overseeing the management of natural resources in the study area.

4 Discussion

Among indigenous tribes such as the Maasai, traditional medicinal plants are believed to be safe, and not only desirable but also efficient in the treatment of several human health problems (Maundu et al. 2001). Men listed an average of 16 plants while women listed an average of 15 plants. This shows that men and women have almost equal knowledge of medicinal plants, but there was variation in the knowledge of specific medicinal plants. Men knew more plants that are commonly used than the women did (Table 2). For example, *Rhamnus prinoides* which was used to treat venereal diseases and back pain had a higher frequency of mention by men (58%) than by the women (26%).

The common diseases treated by use of medicinal plants were infection, pain, respiratory disease, and digestive problems. A previous study reported that malaria, fever, brucellosis, gastrointestinal problems, and infections of the urinary track were the most common diseases in the study area (Maundu et al. 2001), which agrees with our finding that infections are the most common use category for medicinal plants. These results also agree with those obtained in Thailand (Phumthum et al. 2018), where they recorded over 2000 use reports for infections.

The most commonly used parts of the plant were roots, stems, and the bark. Similar findings have been reported elsewhere in Kenya, where roots and stems were the preferred parts used (Kimondo et al. 2015; Kokwaro 2009). In contrast, other studies have cited leaves as the most commonly used plant part (Fortini et al. 2016; Mukungu et al. 2016;



Yemele et al. 2015). Harvesting of leaves is argued to be sustainable in the long term since they are available in abundance and easily regrow (Mukungu et al. 2016) as compared to roots and stems (Junsongduang et al. 2014; Srithi et al. 2009). Therefore, the reliance on roots, stems, and bark for medication in our study area may pose threats in the near future to the existing medicinal plants, especially those highlighted as commonly used.

The Loita Maasai collected their medicinal plants around their villages and from *Naimina Enkiyio* forest. From our observations during fieldwork, none of the medicinal plants were cultivated. Informants reported that collection was done by an individual (45%) if they were not very sick; when they felt very sick, they would send relatives or friends (55%) to collect the needed medicinal plants. However, in cases where the health problem became complicated or did not improve after treatment, a specialist would be consulted, most commonly the *Oloiboni*, who was the overall expert herbalist in the community while others would go to health clinics for further treatment.

Two-thirds of our informants believed that the medicinal plant species were becoming rare and more difficult to find nowadays, compared to the past due to deforestation, changes in lifestyle, population increase, and drought. The Maasai have started to adopt a sedentary lifestyle in contrast to their original nomadic lifestyle. This change in lifestyle has had negative impact on both the environment and the medicinal plants (Okello and Kiringe 2004; Kiringe 2005). In addition, increase in the human population and prolonged droughts may also have contributed to changes in the availability of medicinal plants. Moreover, the perceived changes in medicinal plants availability may be due to the fact that most species used in the study area are trees which take a long time to grow; hence, the use of roots and bark may not be sustainable for future generations.

The Maasai traditional medicinal plant expertise is a result of their way of life, which is interwoven with their environment. Through their experience and observations, the Maasai became eco-literate, meaning they were able to identify local plants and use their ecological knowledge in their conservation. The Loita Maasai did not plant or cultivate medicinal plants on their farms, those found there occurred spontaneously. Interestingly, none of our informants reported buying the plants in the market, indicating that medicinal plants were not commercial items bought and sold in the study area. The possible reason for this could be the close proximity of the people to the forest, to which the community members have free access.

To ensure that the medicinal plants were not depleted, the Loita Maasai had traditional strategies to ensure sustainability. For example, they practiced selective harvesting. Among the Loita Maasai, it was unacceptable to harvest from an already harvested plant. One had to look for the same species elsewhere in the forest to do additional harvesting. In addition, community members were required to harvest from mature plants in cases where entire plant or their roots were needed for use. Selective harvesting has been used by many indigenous communities for both plants and animals (Colding and Folkes 2001). For example, to ensure sustainable use, the Sami people in northern Finland harvested under the best possible conditions during appropriate temperatures and seasons, and before harvesting, the abundance and distribution of species were taken into consideration (Bjørklund 1990; Ingold and Kurttila 2000). Monitoring was also a common strategy among the Loita Maasai, one that was well known and deeply rooted in the culture (Okello and Kiringe 2004). Resource monitoring is commonly done by indigenous people to protect their environment, using skills acquired through many years of living and interacting with their environment (Berkes and Davidson-Hunt 2006). For example, the decision of Sahel herders to move to a new grazing area was guided by their daily observations of the pastures (Niamir-Fuller 1998).



To secure effective use of natural resources, the Loita Maasai had a community structure in place for resource management; the *Council of Elders*, composed of members elected by the community, were tasked with overseeing the management of natural resources in the area.

The *Council of Elders* had the authority to restrict harvesting of a species to certain times of the year depending on collection pressure. A temporary restriction in the harvesting of natural resources has been a common practice elsewhere, not only used to protect medicinal plants but also to control harvesting of fish and wildlife. In North America, hunting, fishing, and trapping areas were periodically restricted for a certain period of time to allow "resting" time for regeneration (Berkes 1999).

The natural resources protection strategies encountered among the Loita Maasai are similar to others described in the literature (Olmsted and Alvarez-Buylla 1995; Turner et al. 2000). Parts of the plants harvested determine the sustainability of species, and harvesting a high percentage of bulbs could result in the decline of certain species (Nault and Gagnon 1993), leading either to extinction with limited capacity to recover or requiring many years to recover due to environmental conditions and other factors (Rock et al. 2004; Ticktin and Nantel 2004).

In Shey Phoksundo National Park, medicinal plants were harvested only for local use, and the Amachi people living there had an approach that ensured that plants harvested would regenerate. Their harvesting strategies were based on their ethnoecological knowledge. In addition, selective harvesting strategies were used to protect the plants, including the harvesting of mature plants only, harvesting during specific seasons and observing signs of overgrazing, and overharvesting (Hamilton and Radford 2007). These strategies are similar to those used by the Loita Maasai to protect their medicinal plants.

5 Conclusions and recommendations

Despite the introduction of formal schooling and modern health clinics, the Loita Maasai have kept their traditional medicinal knowledge intact. Because the Loita Maasai collected their medicinal plants from the *Naimina Enkiyio* forest, and because medicinal plants were not cultivated, the most commonly used species could potentially be subject to a higher collection pressure compared to other free-listed species. In addition, the preference to use roots and bark for medication compared to other parts of the plant may pose sustainability challenges in the study area where medicinal species are mainly trees. These may explain the perceived changes in availability as reported by participants because the species require a long time to grow, hence becoming hard to find within the vicinity from most homes in the study area. Therefore, future research should be directed toward creating the basis for developing sustainability measures with information about the parts commonly used in mind. In addition, the use of leaves and fruits should be encouraged as it may not pose a threat to the tree species concerned compared to the use of roots.

For long-term sustainability, taking into account the ongoing cultural change from nomadic pastoralism to sedentary communities, studies should investigate the possibility of cultivating these salient medicinal species either on farms or in the villages. These will increase availability of medicinal plants in the future. Studies should also be conducted to determine their abundance and harvesting patterns with the aim of establishing an available stock of these species and to investigate whether the current harvesting strategies will remain sustainable.



Acknowledgements Special gratitude is expressed to all the Loita people who agreed to participate in this study. The first author is grateful for great help from Charles Ole Saitabau, Dominic Kirigwi, and host families. JN sincerely thanks Dr. Patricia Layton, Dr. Karen Hall, and Dr. Betty Baldwin from Clemson University for their guidance, constructive comments, and suggestions during the entire study period. HBs participation was supported by a grant from the Maasai Mara Science and Development Initiative.

Compliance with ethical standards

Conflict of interest The authors declare that they have no conflict of interest.

Ethics approval This study obtained Institutional Review Board (IRB) approval, Number IRB2013-149 from Clemson University, USA, where it formed part of the first author's M.Sc. study.

Informed consent The data collection was done with prior permission, and informed consent was obtained verbally from all participants. Ethical research procedures involving confidentiality, anonymity, and the rights of withdrawal were followed.

References

- Akerele, O., Heywood, V., & Synge, H. (1991). Conservation of medicinal plants. New York: Cambridge University Press.
- Babbie, E. (2010). The basics of social research (5th ed.). Belmont, CA: Thomson Wadsworth.
- Berkes, F. (1999). Sacred ecology. Traditional ecological knowledge and resource management. Philadelphia, London: Taylor and Francis.
- Berkes, F., & Davidson-Hunt, I. J. (2006). Biodiversity, traditional management systems, and cultural land-scapes: Examples from the boreal forest of Canada. *International Social Science Journal*, 58(187), 35–47. https://doi.org/10.1111/j.1468-2451.2006.00605.x.
- Bjørklund, I. (1990). Sámi reindeer pastoralism as an indigenous resource management system in northern Norway: A contribution to the common property debate. *Development and Change*, 21(1), 75–86. https://doi.org/10.1111/j.1467-7660.1990.tb00368.x.
- Borgatti, S. P. (1996). ANTHROPAC 4.0 user's guide. Natick, MA: Analytic Technologies.
- Braun, V., & Clarke, V. (2006). Using thematic analysis in psychology. *Qualitative Research in Psychology*, 3(2), 77–101.
- Burford, G., Rafiki, M. Y., & Ole Ngila, L. (2001). The forest retreat of Orpul: A holistic system of health care practiced by the Maasai tribe of East Africa. *The Journal of Alternative and Complementary Medicine*, 7(5), 547–551. https://doi.org/10.1089/10755530152639774.
- Bussmann, R. W., Gilbreath, G. G., Solio, J., Lutura, M., Lutuluo, R., Kunguru, K., et al. (2006). Plant use of the Maasai of Sekenani Valley, Maasai Mara, Kenya. *Journal of Ethnobiology and Ethnomedicine*, 2(1), 22–27. https://doi.org/10.1186/1746-4269-2-22.
- Colding, J., & Folke, C. (2001). Social taboos: "Invisible" systems of local resource management and biological conservation. *Ecological Applications*, 11(2), 584–600. https://doi.org/10.2307/3060911.
- Cook, F. E. M. (1995). Economic botany data collection standard. International working group on taxonomic databases for plant science. Kew: Royal Botanic Gardens.
- Feeny, P. (1976). Plant apparency and chemical defense. In J. W. Wallace & R. L. Nansel (Eds.), *Biochemical interactions between plants and insects. Recent advances in phytochemistry* (pp. 1–40). New York: Plenum Press. https://doi.org/10.1007/978-1-4684-2646-5_1.
- Fortini, P., Di Marzio, P., Guarrera, P. M., & Iorizzi, M. (2016). Ethnobotanical study on the medicinal plants in the Mainarde Mountains (central-southern Apennine, Italy). *Journal of Ethnopharmacology*, 184, 208–218. https://doi.org/10.1016/j.jep.2016.03.010.
- Galman, S. C. (2007). Shane, the lone ethnographer: A beginner's guide to ethnography. Lanham, MD: AltaMira Press.
- Hamilton, A. C., & Radford, E. A. (2007). Identification and conservation of important plant areas for medicinal plants in the Himalaya. Salisbury: Plant Life International.
- Ingold, T., & Kurttila, T. (2000). Perceiving the environment in Finnish Lapland. *Body and Society*, 6(3–4), 183–196. https://doi.org/10.1177/1357034X00006003010.



- Junsongduang, A., Balslev, H., Inta, A., Jampeetong, A., & Wangpakapattanawong, P. (2014). Karen and Lawa medicinal plant use: Uniformity or ethnic divergence?. *Journal of Ethnopharmacology*, 151(1), 517–527.
- Kala, C. P. (2000). Status and conservation of rare and endangered medicinal plants in the Indian trans-Himalaya. Biological Conservation, 93(3), 371–379. https://doi.org/10.1016/S0006-3207(99)00128-7.
- Kew.org. (2016). State of the world's plants. https://stateoftheworldsplants.com/. Accessed 20 Aug 2017.
- Khafagi, I. K., & Dewedar, A. (2000). The efficiency of random versus ethno-directed research in the evaluation of Sinai medicinal plants for bioactive compounds. *Journal of Ethnopharmacology*, 71, 365–376.
- Kimondo, J., Miaron, J., Mutai, P., & Njogu, P. (2015). Ethnobotanical survey of food and medicinal plants of the Ilkisonko Maasai community in Kenya. *Journal of Ethnopharmacology*, 175, 463–469.
- Kiringe, J. W. (2005). Ecological and anthropological threats to ethno-medicinal plant resources and their utilization in Maasai communal ranches in the Amboseli Region of Kenya. *Ethnobotany Research and Applications*, 3, 231–241. https://doi.org/10.17348/era.3.0.231-242.
- Kiringe, J. W. (2006). A survey of traditional health remedies used by the Maasai of southern Kaijiado district, Kenya. Ethnobotany Research and Application, 4, 61–73. https://doi.org/10.17348/era.4.0.61-74.
- Kisangau, D. P., Lyaruu, H. V. M., Hosea, K. M., & Joseph, C. C. (2007). Use of traditional medicines in the management of HIV/AIDS opportunistic infections in Tanzania: A case in the Bukoba rural district. *Journal of Ethnobiology and Ethnomedicine*, *3*, 29. https://doi.org/10.1186/1746-4269-3-29.
- Kokwaro, J. O. (2009). *Medicinal plants of east Africa*. Nairobi: University of Nairobi Press. Lucena, R., Albuquerque, U., Monteiro, J., Almeida, C., Florentino, A., & Ferraz, J. (2007). Useful plants of
- the semi-arid northeastern region of Brazil—A look at their conservation and sustainable use. *Environmental Monitoring and Assessment*, 125, 281–290. https://doi.org/10.1007/s10661-006-9521-1.
- Lucena, R. F. P., Medeiros, P. M., Araújo, E. F., Alves, A. G. C., & Albuquerque, U. P. (2012). The ecological apparency hypothesis and the importance of useful plants in rural communities from northeastern Brazil: An assessment based on use value. *Journal of Environmental Management*, 96, 106–115. https://doi.org/10.1016/j.jenvman.2011.09.001.
- Maroyi, A. (2011). An ethnobotanical survey of medicinal plants used by the people in Nehma communal area, Zimbabwe. *Journal of Ethnopharmacology*, *136*, 347–354.
- Maundu, P., Berger, D., Ole Saitabau, C., Nasieku, J., Kipelian, M., Mathenge, S., Morimoto, Y., & Höft, R. (2001). Ethnobotany of the Loita Maasai: Towards community management of the forest of the lost child. Experiences from the Loita ethnobotany project. *People and Plants Working Paper* (Vol. 8, pp. 1–34). Paris: UNESCO. http://unesdoc.unesco.org/images/0012/001266/126660e.pdf. Accessed 20 Mar 2013.
- Muchiru, A. N., Western, D., & Reid, R. S. (2009). The impact of abandoned pastoral settlements on plant and nutrient succession in an African savanna ecosystem. *Journal of Arid Environments*, 73, 322–331.
- Mukungu, N., Abuga, K., Okalebo, F., Ingwela, R., & Mwangi, J. (2016). Medicinal plants used for management of malaria among the Luhya community of Kakamega East sub-County, Kenya. *Journal of Ethnopharmacology*, 194, 98–107.
- Nault, A., & Gagnon, D. (1993). Ramet demography of Allium tricoccum, a spring ephemeral, perennial forest herb. Journal of Ecology, 81(1), 101–119. https://doi.org/10.2307/2261228.
- Niamir-Fuller, M. (1998). The resilience of pastoral herding in Sahelian Africa. In F. Berkes & C. Folke (Eds.), Linking social and ecological systems: Management practices and social mechanisms for building resilience (pp. 250–284). Cambridge: Cambridge University Press.
- Odera, J. A. (1997). Traditional beliefs, sacred groves and home garden technologies. In A. M. Kinyua & W. M. KofiTsekpo (Eds.), Conservation and utilization of indigenous medicinal plants and wild relatives of food crops (pp. 43–48). Nairobi: UNESCO.
- Okello, M. M., & Kiringe, J. W. (2004). Threats to biodiversity and their implications in protected and adjacent dispersal areas of Kenya. *Journal for Sustainable Tourism*, 12(1), 55–69. https://doi.org/10.1080/09669580408667224.
- Ole-Miaron, J. O. (2003). The Maasai ethnodiagnostic skill of livestock diseases: A lead to traditional bio-prospecting. *Journal of Ethnopharmacology*, 84(1), 79–83.
- Olmsted, I., & Alvarez-Buylla, E. R. (1995). Sustainable harvesting of tropical trees: Demography and matrix models of two palm species in Mexico. *Ecological Applications*, 5(2), 484–500. https://doi.org/10.2307/1942038.
- Ongugo, R. A., Osumba, P. A., & Tuzo, P. M. (2011). Traditional forest use and institutional change: Case study of Loita community forest. Narok South district, Kenya. In *Paper presented at the 13th biennial conference of international association for the study of the commons (IASC), Hyderabad, India*. http://iasc2011.fes.org.in/papers/docs/95/submission/original/95.pdf. Accessed 22 Jan 2014.
- Patton, M. Q. (1999). Qualitative research and evaluation methods (3rd ed.). Newbury Park, CA: Sage Publications Inc.



- Phillips, O., & Gentry, A. H. (1993a). The useful plants of Tambopata, Peru: I. Statistical hypotheses test with new quantitative technique. *Economic Botany*, 47(1), 15–32. https://doi.org/10.1007/bf02862203.
- Phillips, O., & Gentry, A. H. (1993b). The useful plants of Tambopata, Peru: II. Additional hypothesis testing in quantitative ethnobotany. *Economic Botany*, 47(1), 33–43. https://doi.org/10.1007/bf02862204.
- Phumthum, M., Srithi, K., Inta, A., Junsongduang, A., Tangjitman, K., Pongamornkul, W., et al. (2018). Ethnomedicinal plant diversity in Thailand. *Journal of Ethnopharmacology*, 214, 90–98. https://doi.org/10.1016/j.jep.2017.12.003.
- Quinlan, M. (2005). Considerations for collecting freelists in the field: Examples from ethnobotany. Field Methods, 17(3), 219–234.
- Rock, J. H., Beckage, B., & Gross, L. J. (2004). Population recovery following differential harvesting of Allium tricoccum Ait. in the southern Appalachians. Biological Conservation, 116(2), 227–234. https://doi.org/10.1016/s0006-3207(03)00193-9.
- Saitabau, H. O. (2011). The role of ceremonies in preserving cultural diversity and conserving biodiversity for sustainable livelihood. ISE (International Society of Ethnobiology) Newsletter. http://www.ethnobiology.net/docs/Henri%20ole%20Saitabau_final.pdf. Accessed 17 Mar 2013.
- Smith, J. J. (1993). Using ANTHOPAC 3.5 and a spreadsheet to compute a free-list salience index. *CAM—Cultural Anthropology Methods Newsletter*, 5(3), 1–3.
- Srithi, K., Balslev, H., Wangpakapattanawong, P., Srisanga, P., & Trisonthi, C. (2009). Medicinal plant knowledge and its erosion among the Mien (Yao) in northern Thailand. *Journal of Ethnopharmacology*, 123(2), 335–342. https://doi.org/10.1016/j.jep.200.
- Ticktin, T., & Nantel, P. (2004). Dynamics of harvested populations of the tropical understory herb *Aechmea magdalenae* in old-growth versus secondary forests. *Biological Conservation*, 120(4), 461–470. https://doi.org/10.1016/j.biocon.2004.03.019.
- Turner, N. J., Ignace, M. B., & Ignace, R. (2000). Traditional ecological knowledge and wisdom of aboriginal peoples in British Columbia. *Ecological Applications*, 10(5), 1275–1287. https://doi.org/10.1890/1051-0761(2000)010%5b1275:TEKAWO%5d2.0.CO;2.
- World Health Organization. (2010). WHO fact sheet No. 134. http://www.pearlrichards.org/the-problem.html. Accessed 23 Jan 2013.
- Yemele, M. D., Telefo, P. B., Lienou, L. L., Tagne, S. R., Fodouop, C. S. P., Goka, C. S., et al. (2015). Ethnobotanical survey of medicinal plants used for pregnant women's health conditions in Menoua division-West Cameroon. *Journal of Ethnopharmacology*, 160, 14–31.

Publisher's Note Springer Nature remains neutral with regard to jurisdictional claims in published maps and institutional affiliations.

